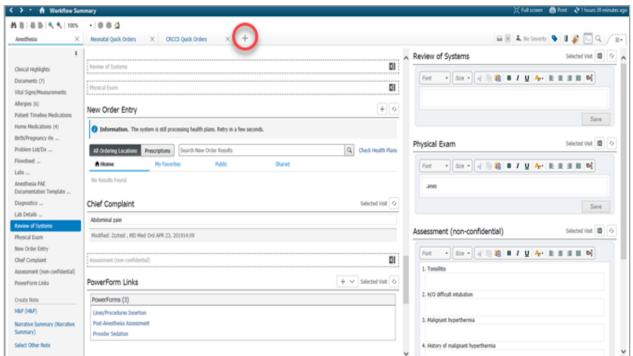


Anesthesia Workflow Summary and Quick Orders page

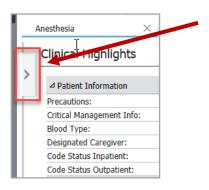
The Anesthesia Workflow Summary page is the default page upon opening a chart. This page layout allows chart review and documentation to take place on a single page.

To add the Anesthesia and Quick Orders pages to your view, click on and select.



The **Anesthesia Workflow Component List** is located on the left side of the page. The Component List can be pinned to remain visible. Unpin it to close the view. It will open when hovering over the Settings icon. This is a fully customizable list. Click and drag a component to move it to create a customized list order.





Hover to see Menu

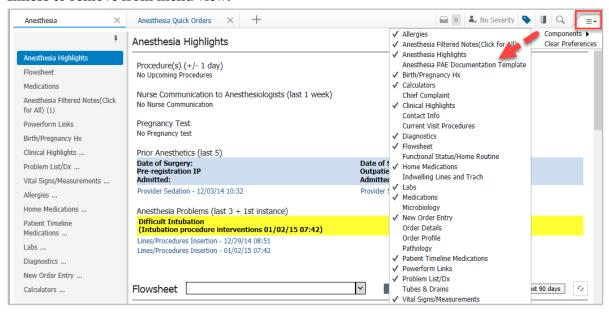
Informatics Education Updated June 2022



Hidden Component List

The component list can be customized by adding or removing components. A full list of components can be found by clicking on the three-line Settings button found in the upper right. Checked items display and unchecked items are hidden from the preferred view.

Note: CRNAs can deselect the Anesthesia PAE Documentation Template and the History of Present Illness to remove from menu view.



Flowsheet

Displays information charted by nursing in the Pre-Op Assessment PowerForms. There are Anesthesia specific flowsheets that can be selected as a favorite.



Anesthesia Highlights

Displays Anesthesia specific information.

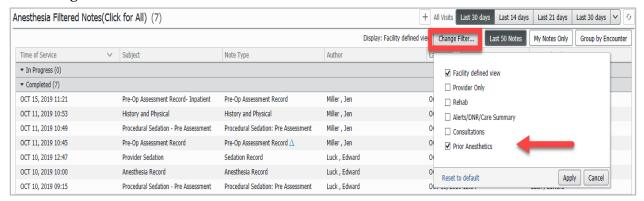
- Scheduled Procedures
- Nurse Communication to Anesthesiologists within the last week
- Prior Anesthetics (last 5) links to documentation
- Anesthesia Problems (last 3 + 1 instance)
- Prior Sedation/Anesthesia Problems links to documentation
- Vascular Access
- Airway Management



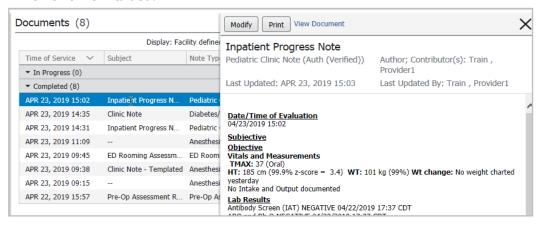
Anesthesia Filtered Notes (click to see all)

Displays Anesthesia relevant notes. This is a filtered component. The component header is a link to view all available documents. Click on the header to link to the **Notes** page. The filters for this component enable filtering by date range, note type, My Notes Only, and encounter.

• Customize filters to display Prior Anesthetics by clicking on the Changer Filter button and adding a check mark to Prior Anesthetics

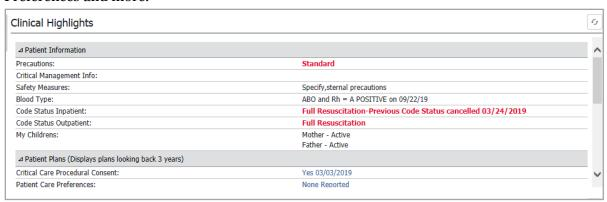


• Select a note to open and click. A preview pane will display the note and selecting **View Document** will open the note to the finalized view. An open note can be modified, placed in error or forwarded.



Clinical Highlights

Displays patient specific chart highlights: Difficult Airway, Blood Type, Code Status, and Patient Care Preferences and more.





Chief Complaint

Displays patient specific chart highlights: Difficult Airway, Blood Type, Code Status, and Patient Care Preferences and more.



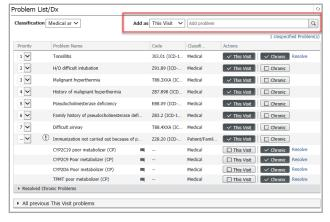
Birth/Pregnancy Hx

Displays prematurity information if captured on the Birth/Pregnancy Hx Powerform. Click header to edit.



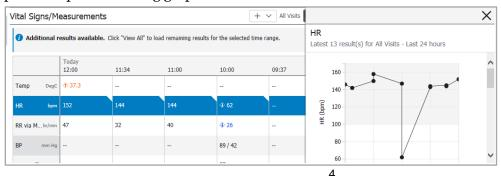
Problem List/Dx

Displays the patient's diagnosis for this visit, chronic problems, resolved chronic problems, and all previous this visit problems. Anesthesia specific problems such as Difficult Intubation, Malignant Hyperthermia, Pseudocholinesterase Deficiency, Obstructive Sleep Apnea, or Prior Sedation/Anesthesia problems should be added to the problem list in addition to being recorded on the PAE, Anesthesia Record, and PAA.



Vital Signs/Measurements

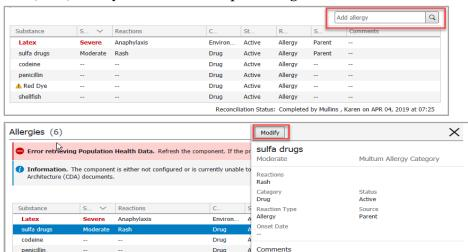
Displays Vital Signs documented in the filtered time frame. Click on any vital with more than one data point to open a trending graph view.





Allergies

View, add, modify and cancel or import allergies for reconciliation.

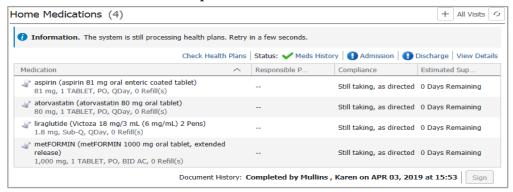


Home Medications

A Red Dye

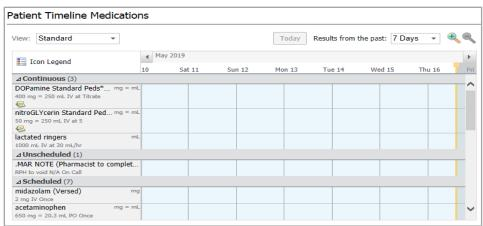
View Home Medications or import data for reconciliation.

Drug Drug



Patient Timeline Medications

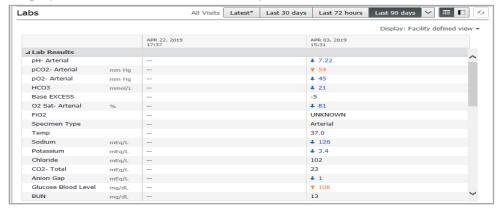
Displays MAR administration information including acetaminophen with start/stop times, rates and order status





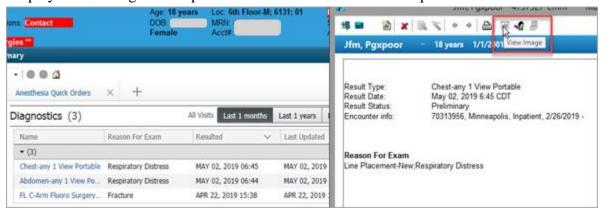
Labs

Displays recent lab results as defined by filter selections.



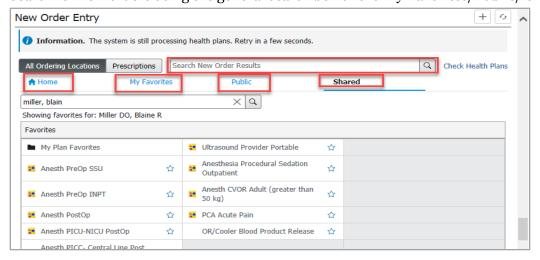
Diagnostics

Displays recent diagnostic reports. Can also access films from reports.



New Order Entry


Search for new orders using the general search box or the My Favorites/Public/ Shared tabs.



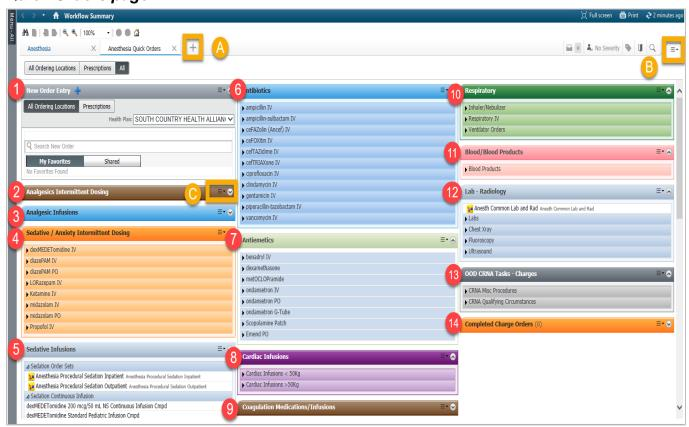
PowerForm Links

Displays hyperlinks to open Anesthesia specific PowerForms.





Quick Orders page



Preference Settings

Sections can be customized for preferred views.

A: Add New View

Add the Quick Orders page here

B: Quick Orders page setup

The following can be customized for the entire page:

- Layout view: change layout of columns
- Drag and Drop: rearrange individual component sections
- Expand All: default all components to expanded sections
- Components: add or remove individual sections in view



C: Individual component setting

All component sections can be customized with the following:

- Customize color theme
- Set the component section level to an expanded view

Defaulted Component Sections

The following components will display on the Quick Orders page:

- 1. New Order Entry Access to personal favorites
- 2. Analgesics Intermittent Dosing
- 3. Analgesic Infusions
- 4. Sedative/Anxiety Intermittent dosing
- 5. Sedative Infusions
- 6. Antibiotics
- 7. Antiemetics
- 8. Cardiac Infusions
- 9. Coagulation Medications/Infusions
- 10. Respiratory
- 11. Blood/Blood Products
- 12. Lab-Radiology
- 13. OOD CRNA Tasks-Charges
- 14. Completed Charge Orders