

RN Initiation of Phased Admission PowerPlan Orders

RN Initiation of Phased Admission PowerPlan Orders

Hospitalists can place phased admission powerplan orders for a patient prior to their transfer from the ED. This allows an inpatient RN to initiate pre-planned admission orders and provide continuity of care for the patient.


This process impacts nurses in the ED, MedSurg, Limited Stay, and ICC units.

ED RN Workflow

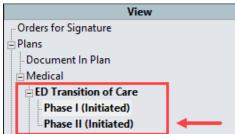
When patient is ready to transfer from the ED to a hospitalist service (either floor or ED-IP), the ED RN can view patient orders in the Orders Navigator band under Plans.

• If a Hospitalist has entered phased admission powerplan orders in advance, with Phase 1 in a status of **(Initiated)** and Phase 2 in a status of **(Future)** the ED RN can transfer the patient.

Note: The ED provider has (Initiated) only Phase I of the ED Transition of Care PowerPlan.



• If a Hospitalist has not entered phased admission powerplan orders in advance, the ED Transition of Care PowerPlan Phase II must be **(Initiated)** by the ED provider.





RN Initiation of Phased Admission PowerPlan Orders


Inpatient RN Workflow: Initiate Admission Orders (MedSurg, ICC, Limited Stay Unit, and ED-IP)

When the patient arrives on the unit from the ED, the inpatient RN will review patient orders in the Orders Navigator band.

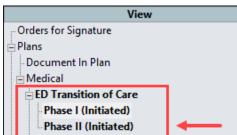
• **If admission powerplan orders are present:** The Hospitalist placed orders in advance of patient transfer.

Inpatient RN can begin the process to initiate Phase 2 of the admission powerplan orders.

- Review the signed Phase 1 admission powerplan order. Ensure it contains the Conditional Initiation of Admission Orders allowing the inpatient RN to Initiate the Phase 2 (Future) orders.
- Initiate Phase 2 (Future) admission powerplan orders.
- The unit notifies the Hospitalist of patient's arrival.



- **If Admission powerplan orders are not present:** The Hospitalist did not place orders in advance of patient transfer. The EDT ransition of Care Phase II reflects an (**Initiated**) status. Contact Hospitalist for Admission orders when patient arrives on floor.
 - Contact the Hospitalist.
 - Provide care specified within ED Transition of Care orders until the Hospitalist places admission orders.

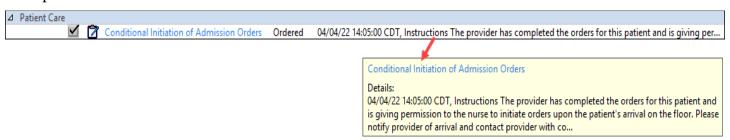




RN Initiation of Phased Admission PowerPlan Orders

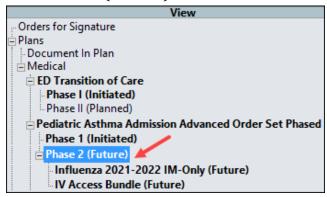
Initiating a Conditional Admission Order

View the orders in Phase 1 to determine if the Conditional Initiation of Admission Orders is active which allows the inpatient RN to initiate Phase 2.

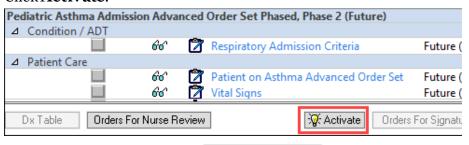


Steps to initiate Phase 2 admission powerplan orders:

1. Click Phase 2 (Future).

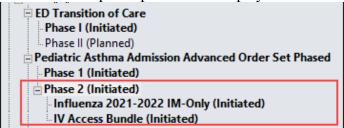


2. Click Activate.



Orders For Signature

- 3. Click Orders for Signature
- 4. Click **Sign** and then refresh.
- 5. The admission powerplan orders displays Phase 2 as being initiated.



Note: Do not continue initiating orders if there are either outstanding questions for the Hospitalist or alerts.